Pro	iect	Number:	EU001
	Jeer	Humber.	L0001

Project Title:	New Residential Electric Services and Metering
Department Name:	Electric

Asset Type:	Electric Utility	Budget
CIP Status:	Recurring	Categor
Project Category:	Capital Upgrade	Sector:

1

Budget Year:2020Category Code:ASector:Various

Project Purpose:

This project provides electric service to residential electric utility customers.

Project Narrative:

This project provides customers the means for receiving electrical service from the City. It includes installation of underground electrical cable and metering for services to new residential dwelling units.

External Funding Sources Available:

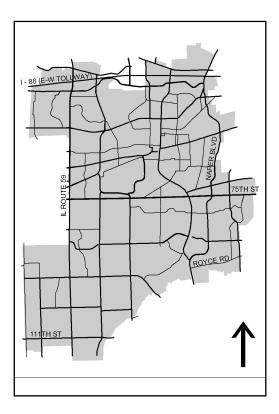
Projects are funded by developer.

Projected Timetable:

Systematically throughout the fiscal year as necessitated by new customers.

Impact on Operating Budget:

This project will require no additional staffing or resources. There will be no impact on the operating budget.



Funding Source Summary

Funding Source	2020	2021	2022	2023	2024	Total Source
Developer Contribution	250,000	204,000	208,080	212,242	216,486	1,090,808
Totals	250,000	204,000	208,080	212,242	216,486	1,090,808

Expense Category	2019 Budget	2020	2021	2022	2023	2024	Total CIP
Construction	250,000	250,000	204,000	208,080	212,242	216,486	1,090,808
Totals	250,000	250,000	204,000	208,080	212,242	216,486	1,090,808

Project Number:	EU002	Asset Type:	Electric Utility	Budget Year:	2020
Project Title:	Existing Residential Electric Services	CIP Status:	Recurring	Category Code:	А
Department Name:	Electric	Project Category:	Capital Maintenance	Sector:	Various

This project provides upgrades and relocation of electric service to existing residential electric utility customers.

Project Narrative:

This project provides customers the means for upgrading or relocating their electrical service from the City. It includes installation of underground electrical cable and metering for services to existing residential dwelling units.

External Funding Sources Available:

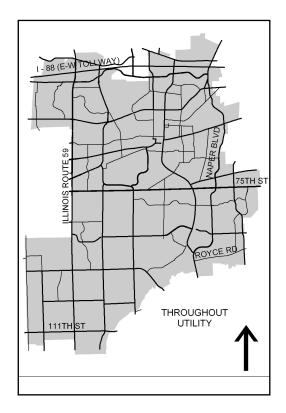
Projects are funded partially by customer.

Projected Timetable:

Systematically throughout the fiscal year.

Impact on Operating Budget:

This project will require no additional staffing or resources. There will be no impact on the operating budget.



Funding Source Summary

Funding Source	2020	2021	2022	2023	2024	Total Source
Electric Utility	300,000	255,000	260,100	265,302	270,608	1,351,010
Totals	300,000	255,000	260,100	265,302	270,608	1,351,010

Expense Category	2019 Budget	2020	2021	2022	2023	2024	Total CIP
Construction	250,000	300,000	255,000	260,100	265,302	270,608	1,351,010
Totals	250,000	300,000	255,000	260,100	265,302	270,608	1,351,010

Project Number:	EU003
Project Title:	New Electric System Installations
Department Name:	Electric

Asset Type:	Electric Utility
CIP Status:	Recurring
Project Category:	Capital Upgrade

Budget Year:	2020
Category Code:	LR
Sector:	Various

This project provides infrastructure additions to the electrical system to facilitate new commercial and residential development.

Project Narrative:

This project includes the installation of conductors, switch modules, transformers, pedestals, and associated equipment for electric service to new customers.

External Funding Sources Available:

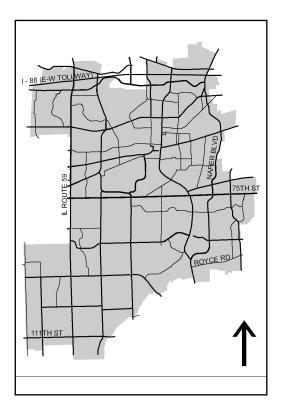
Funded by Developer.

Projected Timetable:

Systematically throughout the fiscal year as necessitated by new customers.

Impact on Operating Budget:

This project will require no additional staffing or resources. There will be no impact on the operating budget.



Funding Source Summary

Funding Source	2020	2021	2022	2023	2024	Total Source
Developer Contribution	2,000,000	943,500	520,200	530,604	541,216	4,535,520
Totals	2,000,000	943,500	520,200	530,604	541,216	4,535,520

Expense Category	2019 Budget	2020	2021	2022	2023	2024	Total CIP
Construction	500,000	2,000,000	943,500	520,200	530,604	541,216	4,535,520
Totals	500,000	2,000,000	943,500	520,200	530,604	541,216	4,535,520

Project Number:	EU005
Project Title:	Overhead Transmission & Distribution
Department Name:	Electric

Asset Type:	Electric Utility
CIP Status:	Recurring
Project Category:	Capital Maintenance

Budget Year:	2020
Category Code:	А
Sector:	Various

This project sustains essential and reliable infrastructure by replacing or upgrading aged overhead electrical transmission or distribution facilities.

Project Narrative:

This project also includes overhead work necessitated by new development, to maintain service and reliability, and to increase load capacity to serve customers.

External Funding Sources Available:

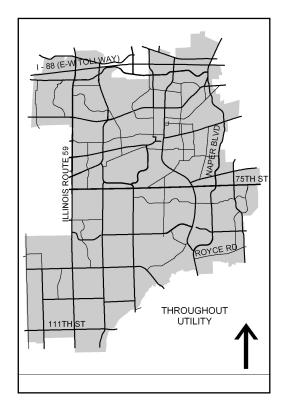
None

Projected Timetable:

Systematically throughout the fiscal year.

Impact on Operating Budget:

This project will require no additional staffing or resources. There will be no impact on the operating budget.



Funding Source Summary

Funding Source	2020	2021	2022	2023	2024	Total Source
Electric Utility	300,000	306,000	312,120	318,362	324,730	1,561,212
Totals	300,000	306,000	312,120	318,362	324,730	1,561,212

Expense Category	2019 Budget	2020	2021	2022	2023	2024	Total CIP
Construction	300,000	300,000	306,000	312,120	318,362	324,730	1,561,212
Totals	300,000	300,000	306,000	312,120	318,362	324,730	1,561,212

Project Number:	EU006
Project Title:	Underground Transmission & Distribution
Department Name:	Electric

Asset Type:	Electric Utility
CIP Status:	Recurring
Project Category:	Capital Maintenance

Budget Year:	2020
Category Code:	A
Sector:	Various

This project sustains essential and reliable infrastructure by replacing or upgrading aged underground electrical transmission or distribution facilities.

Project Narrative:

This project includes underground work necessitated by new development, to maintain service and reliability, and to increase load capacity to serve customers.

External Funding Sources Available:

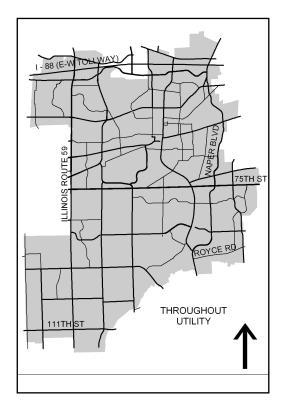
None

Projected Timetable:

Systematically throughout the fiscal year.

Impact on Operating Budget:

This project will require no additional staffing or resources. There will be no impact on the operating budget.



Funding Source Summary

Funding Source	2020	2021	2022	2023	2024	Total Source
Electric Utility	1,000,000	1,020,000	1,040,400	1,061,208	1,082,432	5,204,040
Totals	1,000,000	1,020,000	1,040,400	1,061,208	1,082,432	5,204,040

Expense Category	2019 Budget	2020	2021	2022	2023	2024	Total CIP
Construction	1,000,000	1,000,000	1,020,000	1,040,400	1,061,208	1,082,432	5,204,040
Totals	1,000,000	1,000,000	1,020,000	1,040,400	1,061,208	1,082,432	5,204,040

Project Number:	EU012
Project Title:	Government Required Electric System Relocations
Department Name:	Electric

Asset Type:	Electric Utility
CIP Status:	Recurring
Project Category:	Capital Maintenance

Budget Year:	2020
Category Code:	LR
Sector:	Various

This project supports coordination of intergovernmental projects in joint efforts with the City, County, and the State, (bridges, highways, flood control, storm, and sewer projects) in order to make improvements to the infrastructure and to minimize the impact on the electrical facilities that are to be relocated.

Project Narrative:

Project provides for the relocation of overhead and underground transmission and distribution electrical facilities in the public way that are required to be relocated to remove a conflict and to facilitate and accommodate improvements to the infrastructure. Projects include North Aurora Road Widening Project, and other locations as required.

External Funding Sources Available:

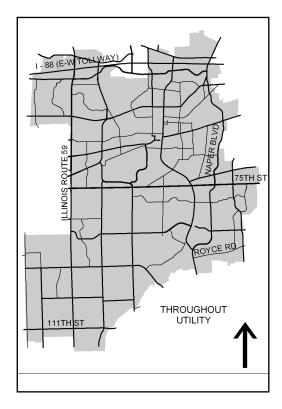
None

Projected Timetable:

Systematically throughout the fiscal year.

Impact on Operating Budget:

This project will require no additional staffing. There will be no impact on the operating budget.



Funding Source Summary

Funding Source	2020	2021	2022	2023	2024	Total Source
Electric Utility	550,000	734,400	520,200	1,400,795	108,243	3,313,638
Totals	550,000	734,400	520,200	1,400,795	108,243	3,313,638

Expense Category	2019 Budget	2020	2021	2022	2023	2024	Total CIP
Construction	960,000	550,000	734,400	520,200	1,400,795	108,243	3,313,638
Totals	960,000	550,000	734,400	520,200	1,400,795	108,243	3,313,638

Project Number:	EU013	Asset Typ
Project Title:	Underground Conduit (Duct Banks)	CIP Statu
Department Name:	Electric	Project C

Asset Type:	Electric Utility	Budget Year:	2020
CIP Status:	Recurring	Category Code:	А
Project Category:	Capital Maintenance	Sector:	Various

This project is to install and maintain duct bank systems for the electrical and communication infrastructure.

Project Narrative:

Projects provide routing for new and replaced feeders in order to provide for load growth, improved distribution of existing load and replacement of aged and failing cables.

External Funding Sources Available:

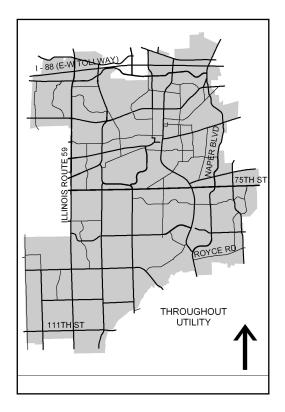
None

Projected Timetable:

Systematically throughout the fiscal year.

Impact on Operating Budget:

This project will require no additional staffing or resources. There will be no impact on the operating budget.



Funding Source Summary

Funding Source	2020	2021	2022	2023	2024	Total Source
Electric Utility	1,000,000	1,122,000	832,320	848,966	1,082,432	4,885,719
Totals	1,000,000	1,122,000	832,320	848,966	1,082,432	4,885,719

Expense Category	2019 Budget	2020	2021	2022	2023	2024	Total CIP
Construction	850,000	1,000,000	1,122,000	832,320	848,966	1,082,432	4,885,719
Totals	850,000	1,000,000	1,122,000	832,320	848,966	1,082,432	4,885,719

Project Number:	EU014
Project Title:	Underground Cable (Feeders) & Equipment
Department Name:	Electric

Asset Type:	Electric Utility	Budget Year:	2020
CIP Status:	Recurring	Category Code:	В
Project Category:	Capital Maintenance	Sector:	Various

Projects designed to install and replace 12 kV feeder systems for the electrical distribution system.

Project Narrative:

Sections of feeders that have multiple outages will be replaced to maintain reliability of service to customers. In future years, additional feeders will be planned in anticipation of load growth and improved distribution of existing load.

External Funding Sources Available:

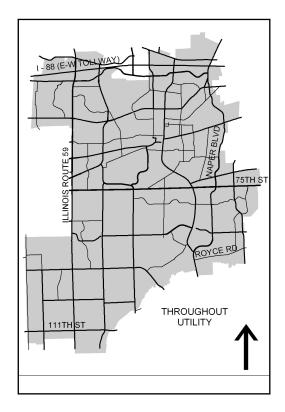
None

Projected Timetable:

Systematically throughout the fiscal year.

Impact on Operating Budget:

This project will require no additional staffing or resources. There will be no impact on the operating budget.



Funding Source Summary

Funding Source	2020	2021	2022	2023	2024	Total Source
Electric Utility	600,000	561,000	520,200	530,604	541,216	2,753,020
Totals	600,000	561,000	520,200	530,604	541,216	2,753,020

Expense Category	2019 Budget	2020	2021	2022	2023	2024	Total CIP
Construction	670,000	600,000	561,000	520,200	530,604	541,216	2,753,020
Totals	670,000	600,000	561,000	520,200	530,604	541,216	2,753,020

Project Number:	EU022
Project Title:	Substation Emergency Repair/Replacement Items
Department Name:	Electric

Asset Type:	Electric Utility
CIP Status:	Recurring
Project Category:	Capital Maintenance

Budget Year:	2020
Category Code:	А
Sector:	Various

This project supports emergency replacement of capital equipment to maintain the reliability of the power delivery system at the substation.

Project Narrative:

These funds are required for emergency replacement of damaged or malfunctioning equipment due to weather (flooding, ice, lightning, etc.), accelerated aging, and/or manufacturer defect.

External Funding Sources Available:

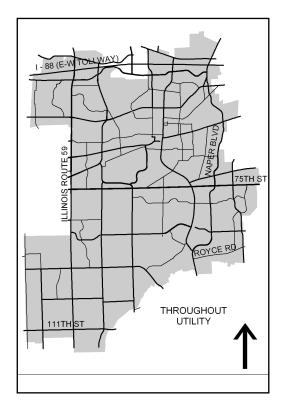
None

Projected Timetable:

Systematically throughout the fiscal year to meet emergency repairs.

Impact on Operating Budget:

This project will require no additional staffing or resources. There will be no impact on the operating budget.



Funding Source Summary

Funding Source	2020	2021	2022	2023	2024	Total Source
Electric Utility	150,000	153,000	156,060	159,181	162,365	780,606
Totals	150,000	153,000	156,060	159,181	162,365	780,606

Expense Category	2019 Budget	2020	2021	2022	2023	2024	Total CIP
Construction	150,000	150,000	153,000	156,060	159,181	162,365	780,606
Totals	150,000	150,000	153,000	156,060	159,181	162,365	780,606

Project Number:	EU044
Project Title:	Fiber Optic Cable for Relay Protection and Communication
Department Name:	Electric

Asset Type:	Electric Utility
CIP Status:	Recurring
Project Category:	Capital Maintenance

Budget Year:	2020
Category Code:	В
Sector:	Various

Design and installation of fiber optic cable and equipment needed to create communication paths between the Electric Service Center and all electrical substations for protective relay and SCADA communication.

Project Narrative:

Fiber optic cable and communication equipment installations will provide a major backbone for all utility communication needs such as relay protection, supervisory control and data acquisition (SCADA), distribution automation (DA), substation automation systems (SAS), advanced metering infrastructure (AMI), and substation/infrastructure security (alarming, CCTV cameras, etc.).

External Funding Sources Available:

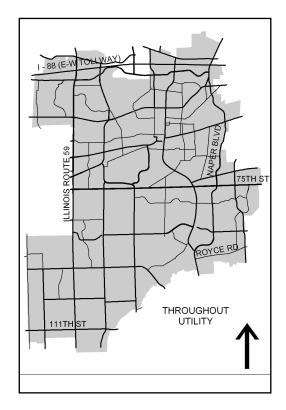
None

Projected Timetable:

Systematically throughout fiscal year.

Impact on Operating Budget:

This project will require no additional staffing or resources. There will be no impact on the operating budget.



Funding Source Summary

Funding Source	2020	2021	2022	2023	2024	Total Source
Electric Utility	1,085,000	1,657,500	1,659,438	1,658,668	1,136,554	7,197,160
Totals	1,085,000	1,657,500	1,659,438	1,658,668	1,136,554	7,197,160

Expense Category	2019 Budget	2020	2021	2022	2023	2024	Total CIP
Construction	904,000	1,085,000	1,657,500	1,659,438	1,658,668	1,136,554	7,197,160
Totals	904,000	1,085,000	1,657,500	1,659,438	1,658,668	1,136,554	7,197,160

Project Number:	EU047
Project Title:	34 and 138 KV Relay Improvements
Department Name:	Electric

Asset Type:	Electric Utility	Budget Ye
CIP Status:	Recurring	Category 0
Project Category:	Capital Maintenance	Sector:

Budget Year:2020Category Code:BSector:Various

Project Purpose:

This project includes strategic, system-wide improvements to protective relay systems to reduce outages, enhance system reliability and ensure compliance with North American Electric Reliability Corporation Standards.

Project Narrative:

This project improves reliability of service to all customers by replacing and coordinating relays that protect transmission lines, transformers, and distribution feeders. Projects include the upgrade of electromechanical relay protection to microprocessor based relays to enhance reliability and comply with NERC testing requirements.

External Funding Sources Available:

None

Projected Timetable:

Systematically throughout the fiscal year.

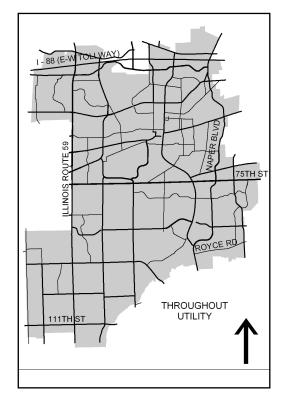
Impact on Operating Budget:

This project will have a very minor impact on the operating budget.

Funding Source Summary

Funding Source	2020	2021	2022	2023	2024	Total Source
Electric Utility	275,000	280,500	806,310	1,061,208	378,851	2,801,869
Totals	275,000	280,500	806,310	1,061,208	378,851	2,801,869

Expense Category	2019 Budget	2020	2021	2022	2023	2024	Total CIP
Construction	425,000	275,000	280,500	806,310	1,061,208	378,851	2,801,869
Totals	425,000	275,000	280,500	806,310	1,061,208	378,851	2,801,869



Project Number:	EU049	Asset Type:	Electric Utility	Budget Year:	2020
Project Title:	Distribution Automation	CIP Status:	Recurring	Category Code:	В
Department Name:	Electric	Project Category:	Capital Maintenance	Sector:	Various

This project involves design, installation and relocation of Distribution Automation (DA) Sectionalizing units at various points on the electric system.

Project Narrative:

Project provides automatic 12.5kV feeder reconfiguration after a power line disturbance has occurred by isolating a faulted section of the feeder reducing downtime and minimizes the number of affected customers.

External Funding Sources Available:

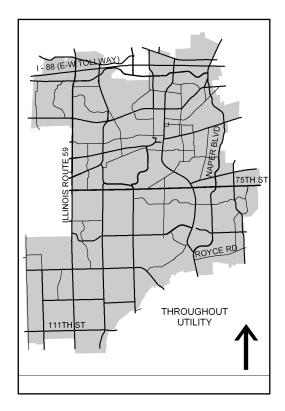
None

Projected Timetable:

Systematically throughout fiscal year.

Impact on Operating Budget:

This project will require no additional staffing or resources. There will be no impact on the operating budget.



Funding Source Summary

Funding Source	2020	2021	2022	2023	2024	Total Source
Electric Utility	375,000	382,500	390,150	397,953	405,912	1,951,515
Totals	375,000	382,500	390,150	397,953	405,912	1,951,515

Expense Category	2019 Budget	2020	2021	2022	2023	2024	Total CIP
Construction	375,000	375,000	382,500	390,150	397,953	405,912	1,951,515
Totals	375,000	375,000	382,500	390,150	397,953	405,912	1,951,515

Project Number:	EU052	Asset Type:	Electric Utility	Budget Year:	2020
Project Title:	Cable Replacement Program	CIP Status:	Recurring	Category Code:	В
Department Name:	Electric	Project Category:	Capital Maintenance	Sector:	Various

This project includes refurbishing aging single and three-phase feeder cables and equipment through boring, cable replacement and cable injection.

Project Narrative:

Cable meeting the criteria for number of outages in a year and an unacceptable duration time is identified as a likely candidate for the cable refurbishment program. Significant portions of cable will be refurbished via cable injection, extending cable life for up to 30 years with minimal landscaping disturbance. For CY 2020, subdivisions slated for improvement include portions of University Heights, Impressions of Laurel Glen, High Oaks, Green Ridge Estates, Meadow Glens, Hidden Valley Lake Estates, Walnut Hill, and will continue in Meadows, Maplebrook East, Baileywood, Orleans, Naper Carriage Hill, and others. Cable replacement will be performed in the Pembrooke Greens and Hobson Willage subdivisions and will continue in the Buttonwood and Countryside subdivisions.

External Funding Sources Available:

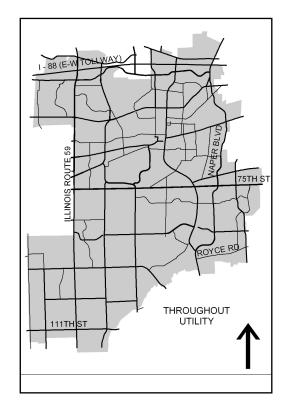
None

Projected Timetable:

Systematically throughout the fiscal year.

Impact on Operating Budget:

This project will require no additional staffing or resources. There will be no impact on the operating budget.



Funding Source Summary

Funding Source	2020	2021	2022	2023	2024	Total Source
Electric Utility	2,900,000	2,550,000	1,300,500	424,484	1,948,378	9,123,362
Totals	2,900,000	2,550,000	1,300,500	424,484	1,948,378	9,123,362

Expense Category	2019 Budget	2020	2021	2022	2023	2024	Total CIP
Construction	2,900,000	2,900,000	2,550,000	1,300,500	424,484	1,948,378	9,123,362
Totals	2,900,000	2,900,000	2,550,000	1,300,500	424,484	1,948,378	9,123,362

Project Number:	EU057
Project Title:	12 KV and SCADA Substation Automation
Department Name:	Electric

Asset Type:	Electric Utility
CIP Status:	Recurring
Project Category:	Capital Maintenance

Budget Year:	2020
Category Code:	В
Sector:	Various

This project uses technology to integrate all equipment within the substation - providing secure, reliable and accurate information and remote control of substation equipment to system operators and substation field personnel.

Project Narrative:

Automation systems installed at DPU-E substations allow various devices within the substation to communicate with each other as well as providing a secure method for system controllers and engineering personnel to access information from relays and other Intelligent Electronic Devices inside the substation.

External Funding Sources Available:

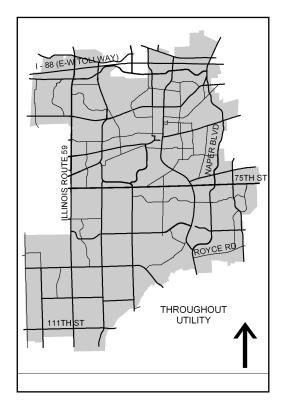
None

Projected Timetable:

Systematically throughout the fiscal year.

Impact on Operating Budget:

This project will require no additional staffing or resources. There will be no impact on the operating budget.



Funding Source Summary

Funding Source	2020	2021	2022	2023	2024	Total Source
Electric Utility	525,000	918,000	520,200	530,604	541,216	3,035,020
Totals	525,000	918,000	520,200	530,604	541,216	3,035,020

Expense Category	2019 Budget	2020	2021	2022	2023	2024	Total CIP
Construction	175,000	525,000	918,000	520,200	530,604	541,216	3,035,020
Totals	175,000	525,000	918,000	520,200	530,604	541,216	3,035,020

Project Number:	EU064	Asset Type:	Electric Utility	Budget Year:	2020
Project Title:	Substation Oil Spill Protection	CIP Status:	Recurring	Category Code:	LR
Department Name:	Electric	Project Category:	Capital Maintenance	Sector:	Various

This project will ensure compliance with new Environmental Protection Agency (EPA) standards regarding oil spill containment at electric substations.

Project Narrative:

This project funds improvements to the required substation oil spill containment system at Route 59 Substation in CY18, Springbrook Substation in CY19, and Royce Substation CY20.

External Funding Sources Available:

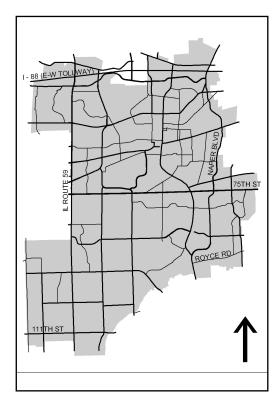
None

Projected Timetable:

Systematically throughout fiscal year.

Impact on Operating Budget:

No operating budget impact.



Funding Source Summary

Funding Source	2020	2021	2022	2023	2024	Total Source
Electric Utility	100,000	51,000	52,020	53,060	54,122	310,202
Totals	100,000	51,000	52,020	53,060	54,122	310,202

Expense Category	2019 Budget	2020	2021	2022	2023	2024	Total CIP
Construction	50,000	100,000	51,000	52,020	53,060	54,122	310,202
Totals	50,000	100,000	51,000	52,020	53,060	54,122	310,202

Project Number:	EU065	Asset Type:	Electric Utility
Project Title:	Electric Distribution Transformer Purchases	CIP Status:	Recurring
Department Name:	Electric	Project Category:	Capital Maintenance

Budget Year:	2020
Category Code:	А
Sector:	Various

This project provides for the purchase of electric transformers to maintain and expand the electric system.

Project Narrative:

Annual distribution transformer purchases. Transformers are purchased and stored at the Electric Service Center's warehouse storage yard and installed in the field as the need arises for new and replacement.

External Funding Sources Available:


None

Projected Timetable:

Systematically throughout the fiscal year.

Impact on Operating Budget:

This project will require no additional staffing or resources. There will be no impact on the operating budget.



Funding Source Summary

Funding Source	2020	2021	2022	2023	2024	Total Source
Electric Utility	500,000	612,000	624,240	636,725	649,460	3,022,425
Totals	500,000	612,000	624,240	636,725	649,460	3,022,425

Expense Category	2019 Budget	2020	2021	2022	2023	2024	Total CIP
Construction	625,000	500,000	612,000	624,240	636,725	649,460	3,022,425
Totals	625,000	500,000	612,000	624,240	636,725	649,460	3,022,425

Project Number:	EU066
Project Title:	Fiber Optic Cable for Metropolitan Area Network (MAN)
Department Name:	Electric

Asset Type:	Electric Utility
CIP Status:	Recurring
Project Category:	Capital Upgrade

Budget Year:	2020
Category Code:	А
Sector:	Northeast

This project leverages the city's existing electric Metropolitan Area Network (MAN) to provide communication services to other city departments and outside agencies.

Project Narrative:

Projects supported by this project include the Metropolitan Area Network (MAN) servicing all City owned and operated buildings including Naper Settlement, Naperville to Aurora Fiber Optic Communications for Radio System support as well as SCADA for Water network which provides a reliable, high speed communication backbone for DPU-W communication to water and waste water sites.

External Funding Sources Available:

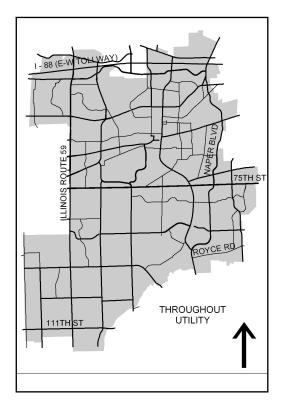
Projects are funded by Customer.

Projected Timetable:

Systematically throughout the fiscal year as necessitated by customers.

Impact on Operating Budget:

This project will require no additional staffing or resources. There will be no impact on the operating budget.



Funding Source Summary

Funding Source	2020	2021	2022	2023	2024	Total Source
Developer Contribution	172,000	51,000	52,020	53,060	54,122	382,202
Totals	172,000	51,000	52,020	53,060	54,122	382,202

Expense Category	2019 Budget	2020	2021	2022	2023	2024	Total CIP
Construction	340,000	172,000	51,000	52,020	53,060	54,122	382,202
Totals	340,000	172,000	51,000	52,020	53,060	54,122	382,202

Project Number:	EU078
Project Title:	Supervisory Control And Data Acquisition
Department Name:	Electric

Asset Type:	Electric Utility
CIP Status:	Recurring
Project Category:	Capital Maintenance

Budget Year:	2020
Category Code:	В
Sector:	Various

This project upgrades and enhances the Supervisory Control and Data Acquisition (SCADA) system that is used to monitor, control, and assess the health of the transmission, sub transmission and distribution system.

Project Narrative:

Supervisory Control and Data Acquisition is used to monitor and control various devices located in each substation as well as the Distribution Automation devices located on 12kV feeders. Key components of this system include the master station, workstations, video wall and map board located in the Electric Service Center as well as the Remote Terminal Units (RTUs), transducers, meters and relays located at each of the 16 substations. This project also will ensure the utility's compliance with NERC Critical Infrastructure Protection standards.

External Funding Sources Available:

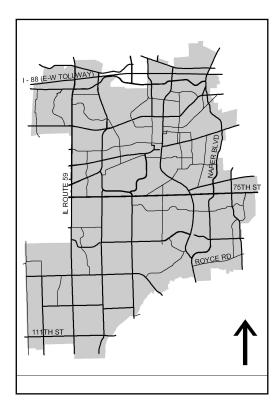
None

Projected Timetable:

Systematically throughout fiscal year.

Impact on Operating Budget:

This project will require no additional staffing or resources. There will be no impact on the operating budget.



Funding Source Summary

Funding Source	2020	2021	2022	2023	2024	Total Source
Electric Utility	100,000	204,000	499,392	482,850	432,973	1,719,215
Totals	100,000	204,000	499,392	482,850	432,973	1,719,215

Expense Category	2019 Budget	2020	2021	2022	2023	2024	Total CIP
Equip. & Maint.	150,000	100,000	204,000	499,392	482,850	432,973	1,719,215
Totals	150,000	100,000	204,000	499,392	482,850	432,973	1,719,215

Project Number:	EU079	Asset Type:	Electric Utility	Budget Year:	2020
Project Title:	Substation Power Transformer	CIP Status:	New	Category Code:	А
Department Name:	Electric	Project Category:	Capital Maintenance	Sector:	Various

This project improves the reliability of service via replacement of old power transformers that are approaching their end of life to maintain system performance and reliability.

Project Narrative:

Naperville has a total of 16 substations with an average of 2 power transformers per station. Some power transformers on the system are 40-50 years old and are approaching the end of their useful life.

External Funding Sources Available:

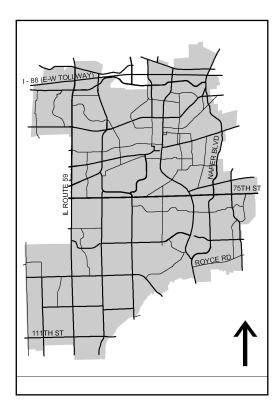
None

Projected Timetable:

Systematically throughout the fiscal year.

Impact on Operating Budget:

This project will require no additional staffing or resources. There will be no impact on the operating budget.



Funding Source Summary

Funding Source	2020	2021	2022	2023	2024	Total Source
Electric Utility	0	255,000	0	0	920,067	1,175,067
Totals	0	255,000	0	0	920,067	1,175,067

Expense Category	2019 Budget	2020	2021	2022	2023	2024	Total CIP
Equip. & Maint.	0	0	255,000	0	0	920,067	1,175,067
Totals	0	0	255,000	0	0	920,067	1,175,067

Project Number:	EU080	Asset Type:	Equipment	Budget Year:	2020
Project Title:	Smart Grid Infrastructure Hardware	CIP Status:	Recurring	Category Code:	В
Department Name:	Electric	Project Category:	Capital Maintenance	Sector:	Various

This project is for the replacement of utility hardware infrastructure supporting metering and billing operations at the Electric Service Center and Municipal Center.

Project Narrative:

Utility infrastructure hardware was purchased in 2013 and is reaching end of life/end of support status with various manufacturers. CY18 projects include the replacement Storage Area Network nodes - phase 2 as these will be reaching end of support status in 2018.

External Funding Sources Available:

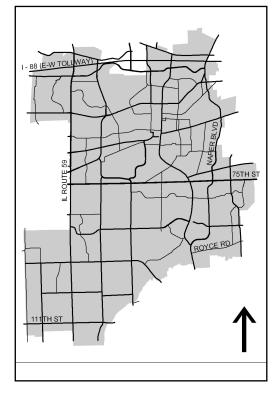
None

Projected Timetable:

Systematically throughout the fiscal year.

Impact on Operating Budget:

This project will require no additional staffing or resources. There will be impact on the operating budget of \$86,000 for maintenance costs for existing software.



Funding Source Summary

Funding Source	2020	2021	2022	2023	2024	Total Source
Electric Utility	450,000	306,000	468,180	318,362	324,730	1,867,272
Totals	450,000	306,000	468,180	318,362	324,730	1,867,272

Expense Category	2019 Budget	2020	2021	2022	2023	2024	Total CIP
Construction	240,000	450,000	306,000	468,180	318,362	324,730	1,867,272
Totals	240,000	450,000	306,000	468,180	318,362	324,730	1,867,272

Project Number:	EU083	Asset Type:	Electric Utility	Budget Year:	2020
Project Title:	Substation Flood Prevention	CIP Status:	Recurring	Category Code:	А
Department Name:	Electric	Project Category:	Capital Maintenance	Sector:	Various

This project ensures electrical system reliability by installing flood prevention measures at Ogden, Modaff, Route 59 and Springbrook Substations.

Project Narrative:

As a result of heavy flooding experienced at Ogden, Modaff, Route 59 and Springbrook Substations during excessive rain in the Spring of 2013; this project will implement remediation efforts at each of these stations, starting in CY20.

External Funding Sources Available:

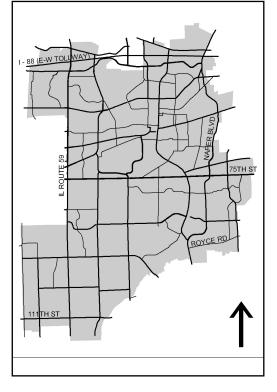
None

Projected Timetable:

Systematically throughout fiscal year starting in CY 19. This project will require no additional staffing or resources.

Impact on Operating Budget:

There will be no impact on the operating budget.



Funding Source Summary

Funding Source	2020	2021	2022	2023	2024	Total Source
Electric Utility	250,000	255,000	260,100	265,302	270,608	1,301,010
Totals	250,000	255,000	260,100	265,302	270,608	1,301,010

Expense Category	2019 Budget	2020	2021	2022	2023	2024	Total CIP
Equip. & Maint.	0	250,000	255,000	260,100	265,302	270,608	1,301,010
Totals	0	250,000	255,000	260,100	265,302	270,608	1,301,010

Project Number:	EU085
Project Title:	Edward Hospital Substation Capacity Expansion
Department Name:	Electric

Asset Type:	Electric Utility
CIP Status:	New
Project Category:	Capital Upgrade

Budget Year:	2020
Category Code:	А
Sector:	Northeast

This project directly supports the expansion of Edward Hospital's inpatient facilities by increasing the capacity of the existing substation.

Project Narrative:

This project will be funded by Edward Hospital to increase the capacity of the existing 15MVA substation to 30MVA by adding two 7.5MVA transformers and a control house with indoor 34.5kV switchgear. This project directly supports the expansion of Edward Hospital's inpatient facilities by providing the customer required fully redundant power sources. This project will span three calendar years and the design will begin in 2017.

External Funding Sources Available:

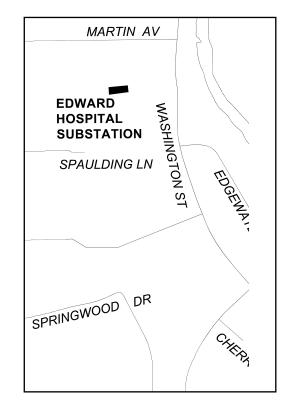
This project will be funded by Edward Hospital.

Projected Timetable:

This project will span three calendar years and the design will begin in 2017.

Impact on Operating Budget:

None. This project will be funded by Edward Hospital.



Funding Source Summary

Funding Source	2020	2021	2022	2023	2024	Total Source
Developer Contribution	4,100,000	0	0	0	0	4,100,000
Totals	4,100,000	0	0	0	0	4,100,000

Expense Category	2019 Budget	2020	2021	2022	2023	2024	Total CIP
Construction	3,100,000	4,100,000	0	0	0	0	4,100,000
Totals	3,100,000	4,100,000	0	0	0	0	4,100,000