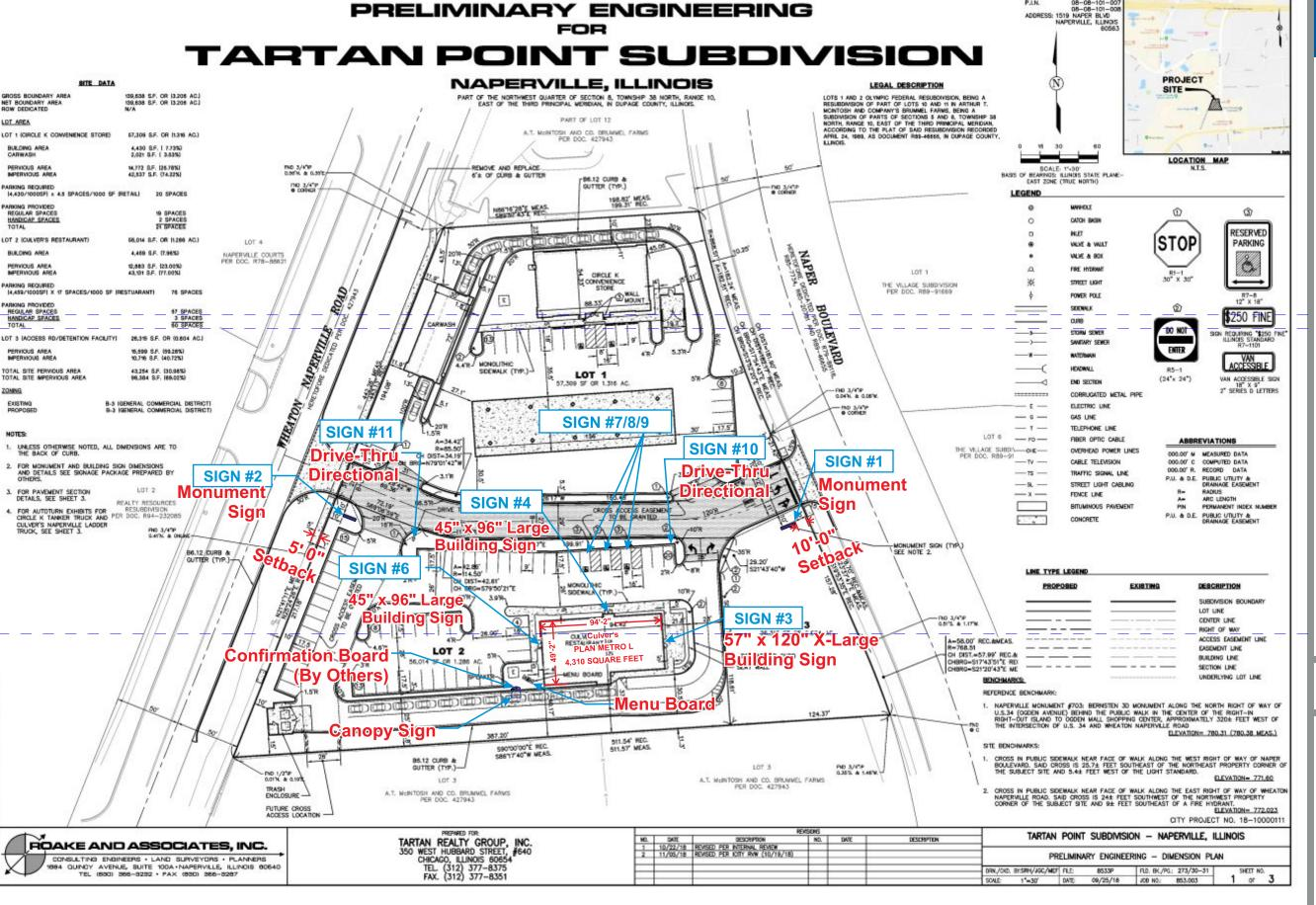


Culver's of Naperville

1515 N. Naper Blvd Naperville, IL







Culver's of Naperville 1515 N. Naper Blvd. Naperville, IL

Sign Type:				New Site
Job Number	#:			7030308
Drawing Nan	ne:			
	7030308	_Culvers	_Naper	ville IL.cd
	Metro	o L 1	1.1	

RESTAURANT SITE PLAN

09/12/18 RM



934 N. Church Rd., Elmhurst, AZ 60126



DATE/REVISIONS

01/11/19 JD

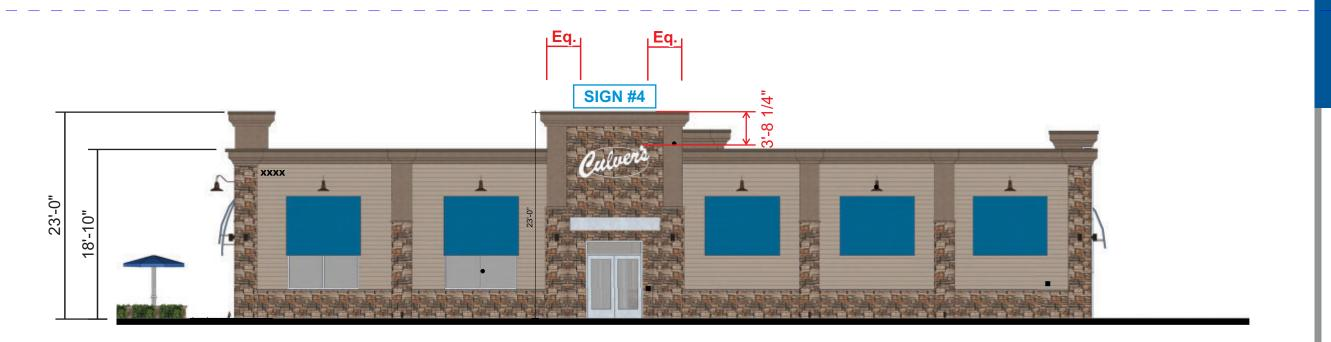
01/15/19 JD

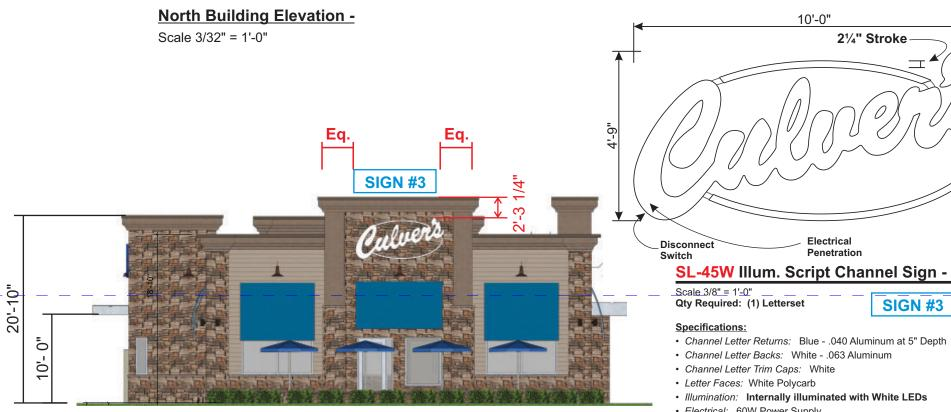
01/24/19 JD

10/15/18 RM 02/25/19 JD

12/04/18 RM 03/12/19 JD







Scale 3/8" = 1'-0" Qty Required: (1) Letterset

• Channel Letter Returns: Blue - .040 Aluminum at 5" Depth

Electrical

Penetration

SIGN #3

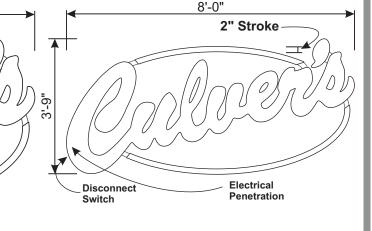
10'-0"

21/4" Stroke

- Channel Letter Backs: White .063 Aluminum
- · Channel Letter Trim Caps: White
- · Letter Faces: White Polycarb
- Illumination: Internally illuminated with White LEDs
- Electrical: 60W Power Supply
- Square Footage: 45.0

Electrical Specifications:

- LEDs: Sylvania Chain X1 Modules (3) #71071 (13) Top Swoop, (18) Bottom Swoop, (78) Ltrs (109) Modules Total
- Power Supply: (3) Sylvania #51603
- Line Load: 1.6 Amps @ 120 VAC 90 Watts - Total System



SL-30W Illum. Script Channel Sign -

Scale 3/8" = 1'-0" _____ Qty Required: (1) Letterset

SIGN #4

- Channel Letter Returns: Blue .040 Aluminum at 5" Depth
- Channel Letter Backs: White .063 Aluminum
- · Channel Letter Trim Caps: White
- · Letter Faces: White Polycarb
- Illumination: Internally illuminated with White LEDs
- Electrical: 60W Power Supply
- Square Footage: 30.0

Electrical Specifications:

- LEDs: Sylvania Chain X1 Modules (2) #71071 (10) Top Swoop, (14) Bottom Swoop, (63) Ltrs (87) Modules Total
- Power Supply: (2) Sylvania #51603
- Line Load: 1.28 Amps @ 120 VAC 76 Watts - Total System



Culver's of Naperville 1515 N. Naper Blvd. Naperville, IL

Sign Type: New Site 7030308 Job Number #: Drawing Name:

7030308_Culvers_Naperville IL.cdr

Metro L 1.2

DATE/REVISIONS 09/12/18 RM 10/15/18 RM 02/25/19 JD 12/04/18 RM 03/12/19 JD 01/11/19 JD 01/15/19 JD 01/24/19 JD

BUILDING ELEVATIONS



934 N. Church Rd., Elmhurst, AZ 60126





© COPYRIGHT 2011, BY SOUTH WATER SIGNS, LLC. ALL DESIGNS AT THE SOLE PROPERTY OF SOUTH WATER, LLC. AND MAY NOT BE REPRODUCED IN PART OR WHOLE WITHOUT WRITTEN PERMISSION FROM SOUTH WATER SIGNS, LLC.



West Building Elevation -

Scale 3/32" = 1'-0"

NOTE:

Sign placement shown is approximate and is for concept purposes. Field verification of exact building dimensions will be required once structure is complete.

- 95'-10 3/4" ·



South Building Elevation -

Scale 3/32" = 1'-0"

SIGN #6

Caluera

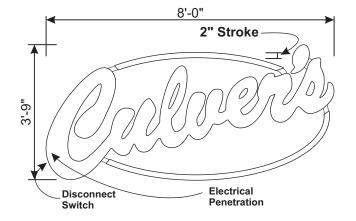
Caluera

53'-7 1/4"

See Directional Signage page for sign specifications

West Building Elevation -

Scale 3/32" = 1'-0"



SL-30W Illum. Script Channel Sign -

Scale 3/8" = 1'-0"

Qty Required: (1) Letterset

SIGN #6

Specifications:

- Channel Letter Returns: Blue .040 Aluminum at 5" Depth
- Channel Letter Backs: White .063 Aluminum
- Channel Letter Trim Caps: White
- Letter Faces: White Polycarb
- Illumination: Internally illuminated with White LEDs
- Electrical: 60W Power Supply
- Square Footage: 30.0

Electrical Specifications:

• LEDs: Sylvania Chain X1 Modules (2) #71071 (10) Top Swoop, (14) Bottom Swoop, (63) Ltrs

(87) Modules Total

- Power Supply: (2) Sylvania #51603
- Line Load: 1.28 Amps @ 120 VAC

76 Watts - Total System



Culver's of Naperville 1515 N. Naper Blvd. Naperville, IL

	Sign Type:	New Site
ı	Job Number #:	7030308
	Drawing Name:	
	7030308 Culvers	Naperville IL.cdr

Metro L 1.3

DATE/REVISI	ONS	09/1	2/18 RM	
10/15/18 RM	02/25	/19 JD		
12/04/18 RM	03/12	/19 JD		
01/11/19 JD				
01/15/19 JD				
01/24/19 JD				


BUILDING ELEVATIONS



934 N. Church Rd., Elmhurst, AZ 60126







Scale 1/2" = 1'-0"

Specifications:

- · Sign Cabinet: Aluminum
- Face Panels: .1875 White polycarbonate panel with block out vinyl and applied blue graphics, white copy reversed out to illuminate white
- Access: Remove sign face to service inside of sign
- · Wind Load: Maximum wind load 30 psf
- EMC Surrounding Cabinet: Aluminum
- EMC Copy Color: Full Color 16mm
- EMC Electrical Spec: 120 VAC
- EMC Frame Rate: 65 frames per second
- *Per local code static images only, and change no more than once every 10 seconds.

Color Specifications:

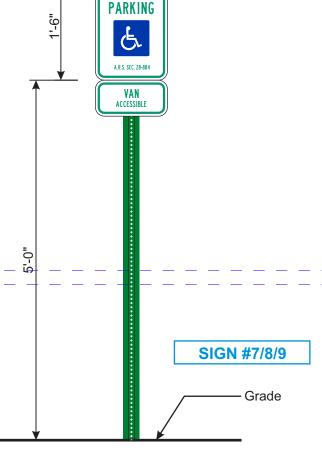
- Sign Exterior: Matthews N202 White or Equivalent
- Sign Graphics: Color Blue / PMS 294c / 3M Vq109041

Base & Foundation:

• Brick & stone foundation - To Match Building Brick

(Brick base done by others)

- Cast limestone caps
- · Planters exact specifications TBD
- Address copy 1/2"Th painted FCO aluminum numerals stud mounted flush



1'-0"

RESERVED

REG-HC-1 Regulatory Sign -

Scale 3/4" = 1'-0" Qty Required: (2) Signs

Specifications:

- Sign Face: Corrosion-resistant Aluminum
- Sign Pole: Steel Channel
- · Decoration: Sign Face Reflective enamel finish for day/night visibility

Pre-drilled sign face.

Complies with federal guidelines

Pole - Baked enamel green

- Area: 1.5 Sq Ft
- Weight (Est.): 25 lbs. (crated) 15 lbs. (uncrated)
- · Wind Load: Maximum wind load 35 psf

Design to match City of Chandler required specifications



Culver's of Naperville 1515 N. Naper Blvd. Naperville, IL

Sign Type:	New Site
Job Number #:	7030308
Drawing Name:	
7030308 Culvers	Naperville IL.cdr

Metro L 141

•	viou	_		
DATE/REVISION	SNC	09/1	2/18 RM	
10/15/18 RM	02/25/1	19 JD		
12/04/18 RM	03/12/1	19 JD		
01/11/19 JD				
01/15/19 JD				
01/24/19 JD				

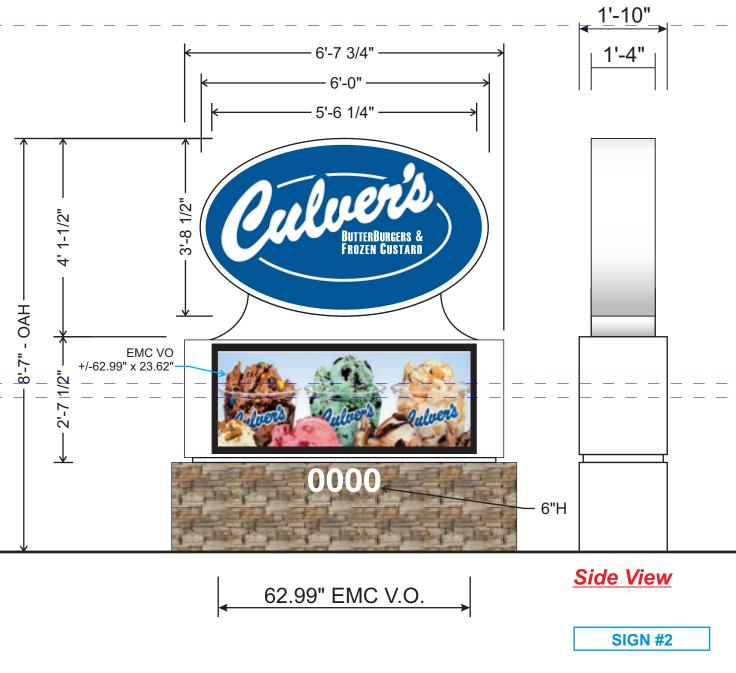
MAIN GROUND SIGNAGE



934 N. Church Rd., Elmhurst, AZ 60126







D/F Illuminated Monument Sign - with EMC

Scale 1/2" = 1'-0" — Qty Required: (1) Sign

Specifications:

- · Sign Cabinet: Aluminum
- Face Panels: .1875 White polycarbonate panel with block out vinyl and applied blue graphics,
- white copy reversed out to illuminate white
- Access: Remove sign face to service inside of sign
- Wind Load: Maximum wind load 30 psfEMC Surrounding Cabinet: Aluminum
- EMC Copy Color: Full Color 16mm
- EMC Electrical Spec: 120 VAC
- EMC Frame Rate: 65 frames per second
- *Per local code static images only, and change no more than once every 10 seconds.

Color Specifications:

- Sign Exterior: Matthews N202 White or Equivalent
- Sign Graphics: Color Blue / PMS 294c / 3M Vq109041

Base Specifications:

- Fabricated aluminum frame with secured concrete board
- Thin-Brick veneer applied to concrete board To Match Building Brick (Brick base done by others)
- Address copy 1/2"Th painted FCO aluminum numerals stud mounted flush



Culver's of Naperville 1515 N. Naper Blvd. Naperville, IL

Sign Type:				New Sit	е
Job Numbe	r #:			703030	8
Drawing Na	me:				
	7030308	3_Culver	s_Naper	ville IL.co	dr
					_
					_
					_
<u></u>					_
					

Metro L 1.4.2

DATE/REVISIONS 09/12/18 RM

10/15/18 RM 02/25/19 JD

12/04/18 RM 03/12/19 JD

01/11/19 JD

01/15/19 JD

MAIN GROUND SIGNAGE

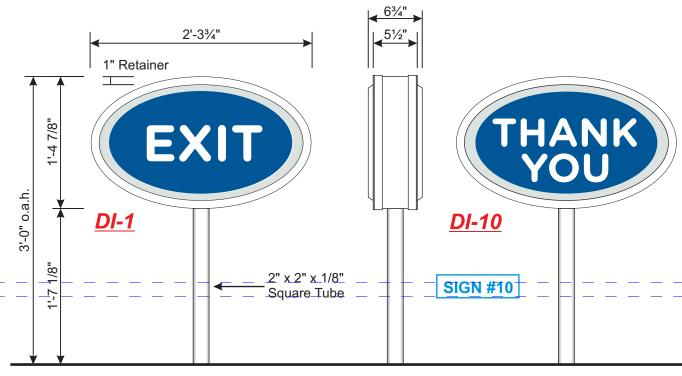
01/24/19 JD



934 N. Church Rd., Elmhurst, AZ 60126

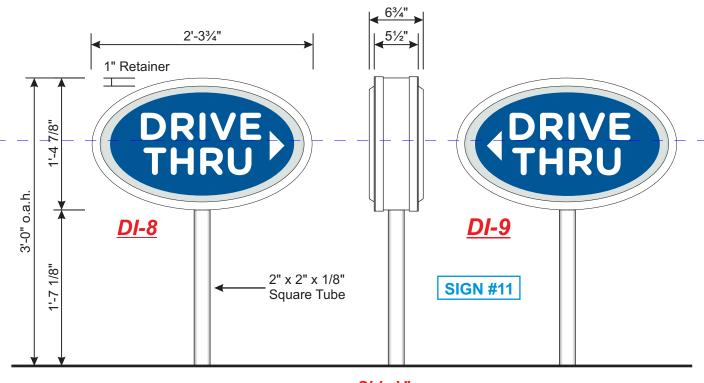






NOTE: Landscaping by Owner

Side View



NOTE: Landscaping by Owner

Side View



Culver's of Naperville 1515 N. Naper Blvd. Naperville, IL

Sign Type:	New Site
Job Number #:	7030308
Drawing Name:	
7030308_Culvers_	Naperville IL.cdr
Metro L 1.	6

DI D.F. Illuminated Directional - LED

Face Panels: .118 White Thermoformed SG Polycarbonate with Translucent film first surface

• Access: Remove sign face to service inside of sign

Scale 1" = 1'-0"
Specifications:

Area: 3.2 Sq Ft.

Electrical Specifications:

Color Specifications:

• Sign Cabinet: .063 Aluminum cabinet

• Wind Load: Maximum wind load 30 psf

• LEDs: Sylvania Chain X1 Modules (1) #71071

Sign Exterior: Matthews N202 White or Equivalent
 Sign Graphics: Color - Blue / PMS - 294c / 3M - VQ109041

• Power Supply: (1) Sylvania #51603/51632

Line Load: .64 Amps @ 120 VAC

DRIVE-THRU SIGNAGE

09/12/18 RM

DATE/REVISIONS

01/11/19 JD

01/15/19 JD 01/24/19 JD

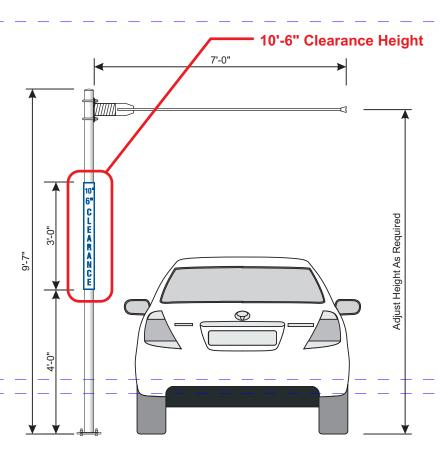
10/15/18 RM 02/25/19 JD 12/04/18 RM 03/12/19 JD



934 N. Church Rd., Elmhurst, AZ 60126







NOTE: Standard post height is 9'-0" but will vary by location.

VHD-1 Vehicle Height Detector -

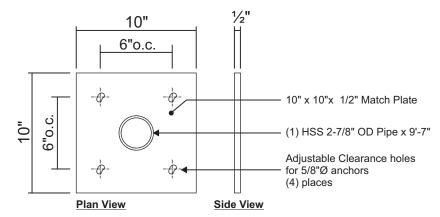
Scale 3/8" = 1'-0" Qty Required: (1) Sign

Specifications:

- Sign Face: .063 White Pre-Coat White Aluminum Panel -Bristol Blue vinyl copy 1st surface
- Sign Pole: Steel White Finish
- Area: 1.92 Sq Ft
- Weight (Est.): 210 lbs. (crated) 170 lbs. (uncrated)
- Wind Load: Maximum wind load 35 psf

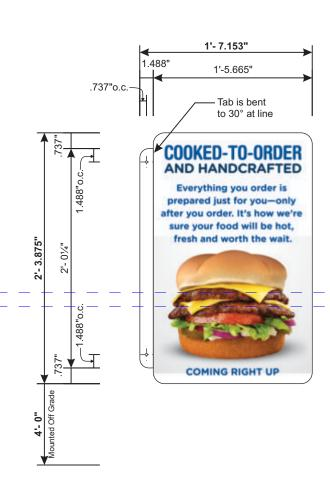
Color Specifications:

- Sign Exterior: Matthews N202 White or Equivalent
- Sign Graphics: Color Bristol Blue / PMS 294c / 3M 3632-97VQ



Match Plate Layout for VHD

Scale 11/2" = 1'-0"



OBS-1 Outdoor Blade Sign -

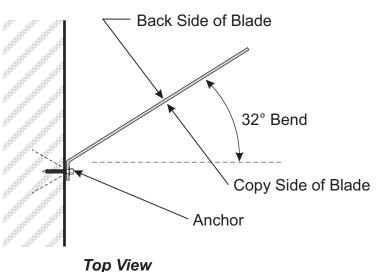
Scale 1" = 1'-0" Qty Required: (1) Sign

Specifications:

- · Materials: .090 Aluminum Panel
- Decoration: Reflective #480-71 Yellow Vinyl with Spot Black Printed #220-10 White opaque vinyl with spot color # GCS-37 Bristol Blue printed copy.
- Area: 2.29 Sq Ft
- Weight (Est.): 25 lbs. (crated) 10 lbs. (uncrated)
- Wind Load: Maximum wind load 35 psf

Color Specifications:

• Sign Exterior: Matthews N202 White or Equivalent



OPTIONAL FLAG MOUNTED INSTALLATION





Culver's of Naperville 1515 N. Naper Blvd. Naperville, IL

Sign Type:	New Site
Job Number #:	7030308
Drawing Name:	
7030308 Culvers Na	aperville IL.cdr

Metro L 1.7

DATE/REVISI	ONS	09/12	/18 RM
10/15/18 RM	02/25	/19 JD	
12/04/18 RM	03/12	/19 JD	
01/11/19 JD			
01/15/19 JD			
01/24/19 JD			

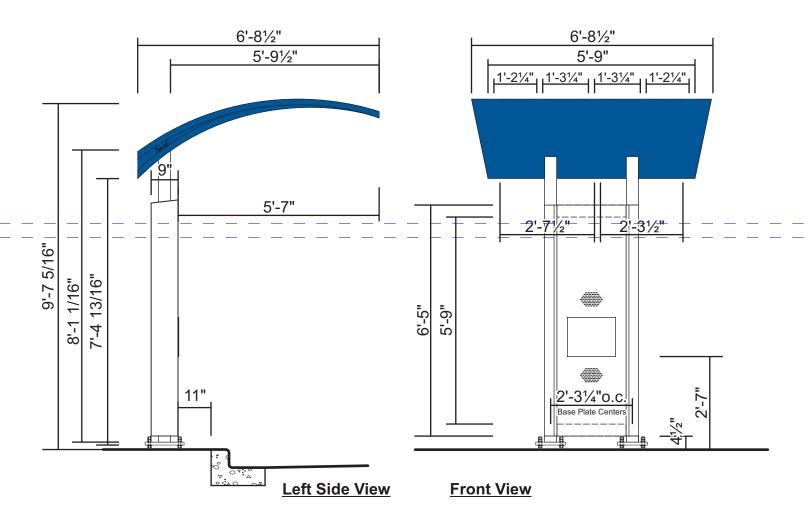
DRIVE THRU



934 N. Church Rd., Elmhurst, AZ 60126







-Canopy System -For Confirmation Speaker

Scale 3/8" = 1'-0"

Qty Required: (1) Sign

Specifications:

• Sign Cabinet: Aluminum

Color Specifications:

- Sign Exterior: Matthews N202 White or Equivalent
- Sign Graphics: Color Blue / PMS 294c / 3M VQ109041



Sign Type:

Job Number #:

01/15/19 JD

01/24/19 JD

Culver's of Naperville 1515 N. Naper Blvd. Naperville, IL

New Site

7030308

Drawing Nam	e:			
-	7030308_	_Culvers_	_Naperville	IL.cdr
	Metro	o L 1	8	
	IVICTIC		.0	
DATE/REVISI	ONS	09/12/18	3 RM	
10/15/18 RM	02/25/1	9 JD		
12/04/18 RM	03/12/1	9 JD		
01/11/19 JD				

CONFIRMATION CANOPY

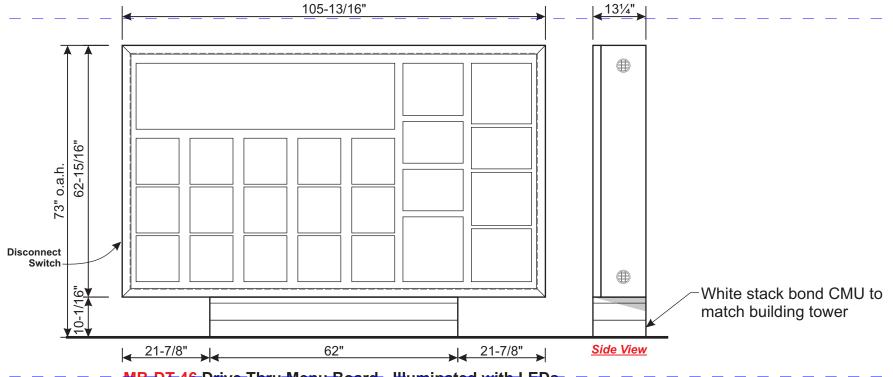


934 N. Church Rd., Elmhurst, AZ 60126





Please keep areas under the exterior menu boards clear. Difficulties with the grease traps have occurred and other items running or being located under them.



MB-DT-46 Drive Thru Menu Board - Illuminated with LEDs

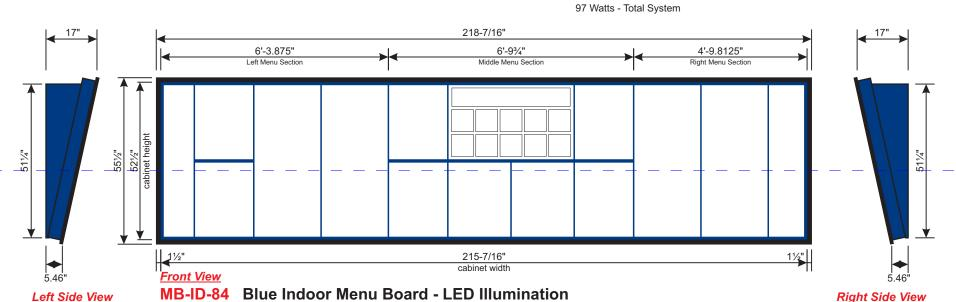
Scale 1/2" = 1'-0" Qty Required: (1) Sign

Specifications:

- · Sign Cabinet: Extruded Aluminum
- Face Panels: .150 White Flat SG Polycarbonate
- Access: Open front door to service sign cabinet
- · Wind Load: Maximum wind load 35 psf
- Weight (Est.): 541 lbs. (crated) 480 lbs. (uncrated)

Color Specifications:

- Sign Exterior: Matthews N202 White or Equivalent
- **Electrical Specifications:**
- LEDs: Sylvania Chain X1 Modules (4) #71071 (4) Rows @ 14 Modules per door (224) Modules Total
- Power Supply: (3) Sylvania #51603/51632
- Line Load: 1.28 Amps @ 120 VAC



NOTE:

All interior menu boards set mountings are to be field verified ensuring they are centered in alignment to the front order counter, typically item #90 in our plan sets.

Deviation of this is only by CFSI approval, not at direction of GC, franchise owner, etc.

Scale 1/2" = 1'-0" Qty Required: (1) Sign

Specifications:

- Sign Cabinet: 1½"wide x ½" thick red oak (1-coat clear satin polyurethane sealer) used for perimeter menuboard trim. Overall nominal dimensions: 218-5/8"w x 531/2"h x 15-5/8"d Square Footage: 81.23 Sq Ft
- · Sign Cabinet Finish: New Builds trim painted Std Black

Design Parameters:

- UL Compliant
- Formed aluminum cabinet (welded construction)
- Outside of cabinet (visible areas) powder coated to match PMS 294c Blue

Electrical Specifications:

- LEDs: Sylvania Chain X1 Modules (7) #71071 (9) Rows @ 37 Modules per row (333) Modules Total
- Power Supply: (5) Sylvania #51603/51632
- Line Load: 3.2 Amps @ 120 VAC 290 Watts - Total System

POP Frames:

- Extruded aluminum frames
- .060" Clear non-glare acrylic front and (1) .060" Clear gloss acrylic backer plastic per frame element.



Culver's of Naperville 1515 N. Naper Blvd. Naperville, IL

Sign Type:	New Site
Job Number #:	7030308
Drawing Name:	
7030308_Culvers	s_Naperville IL.cdr

Metro L 1.9

DATE/REVISIONS 09/12/18 RM 10/15/18 RM 02/25/19 JD 12/04/18 RM 03/12/19 JD 01/11/19 JD 01/15/19 JD 01/24/19 JD

MENU BOARD SIGNAGE



934 N. Church Rd., Elmhurst, AZ 60126







NOTE: Store hours to be verified with each store owner prior to fabrication

V-1a Blue Store Hours with Proudly Operated By Door Vinyls

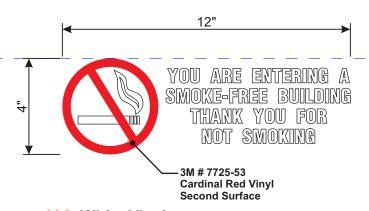
Scale 3" = 1'-0" **Qty: (2) Required**

Specifications:

- Materials: 3M Bristol Blue #3632-97VQ and 3M White
- Installation: Vinyl applied on second surface of glass window

Color Specifications:

- Sign Graphics: Color Bristol Blue / PMS 294c / 3M 3632-97VQ
- Sign Graphics: Color White / 3M 7725-10 White



V-2 White Vinyls -

Scale 3" = 1'-0"

Qty Required: (2) Vinyls

Specifications:

- Materials: 3M Vinyl
- Installation: Vinyl applied on second surface of glass window

Color Specifications:

• Sign Graphics: Color - White / 3M 7725-10 Color - Cardinal Red / 3M 7725-53



Typical Installation Example - Main Entrance



Typical Installation Example - Drive-Up Entrance



Culver's of Naperville 1515 N. Naper Blvd. Naperville, IL

Sign Type:	New Site
Job Number #:	7030308
Drawing Name:	
7030308 Culv	ers Naperville IL.cdr

Metro L 1.10

DATE/REVISIO	ONS 0	9/12/18 RM	
10/15/18 RM	02/25/19	JD	
12/04/18 RM	03/12/19	JD	
01/11/19 JD			
01/15/19 JD			
01/24/19 JD			

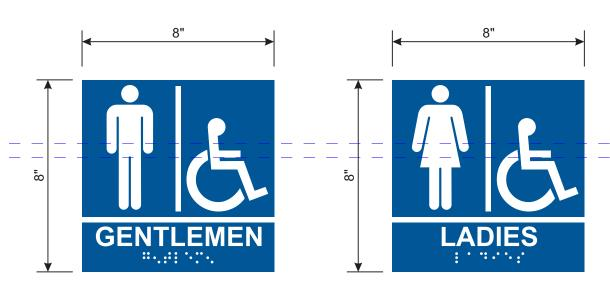
SIGNAGE



934 N. Church Rd., Elmhurst, AZ 60126







ADA Compliant Rest Room Signs -

Scale 3" = 1'-0"

Specifications:

RR-1


- Materials: ABS Plastic
- Decoration: White copy on blue background
- Area: .44 Sq Ft _____
- Weight (Est.): .5 lbs. (per set)
- Installation: VHB Tape on second surface

Rest room signs are to be installed off grade 60" to the center of the sign

on the wall alongside the door at the latch side.

Color Specifications:

• Sign Graphics: Color - Bristol Blue / PMS - 294c / 3M - VQ109041



Typical Installation Example -

Culver's

BUTTERBURGERS &
FROZEN CUSTARD

Culver's of Naperville 1515 N. Naper Blvd. Naperville, IL

Sign Type:	New Site
Job Number #:	7030308
Drawing Name:	
7030308_Culve	ers_Naperville IL.cdi

Metro L 1.11

DATE/REVISIONS 09/12/18 RM

10/15/18 RM 02/25/19 JD

12/04/18 RM 03/12/19 JD

01/11/19 JD

01/15/19 JD

01/24/19 JD


SIGNAGE



934 N. Church Rd., Elmhurst, AZ 60126







FCO-1S FCO Interior Sign -

Scale 11/2" = 1'-0"

Specifications:

- "Culver's" FCO: Black 1/4" thick acrylic with .040 Brushed Pewter Aluminum #916 overlay attached with 3M super 77 adhesive. 6" studs and VHB to be used for installation. FCO letters must be mounted 6'-6" after finished floor is installed to the center of the copy.
- PLEASE NOTE: The "C" is lower than the "s" (as shown on drawing). Letters must be on the same plane as they are typically mounted on uneven surfaces. Some letters may stand off of the wall surface and some may be flush mounted. (Typical Installation for uneven surfaces)

IF AN OWNER WOULD LIKE TO CHANGE THAT POSITION, SOUTH WATER SIGNS MUST APPROVE THE LOCATION CHANGE VIA CFSI SUPPORT TEAM.

- Secondary FCO letters on a background "Naperville, IL": Black ¼" thick acrylic with .040

 Brushed Pewter Aluminum #916 overlay attached with 3M super 77

 adhesive. FCO letters are then attached to a Chemetal #902 brushed

 aluminum background. 6" studs and VHB to be used for installation.
- The Secondary FCO letters on a background "Naperville, IL" must be on the same plane as they are typically mounted on uneven surfaces. Some letters may stand off of the wall surface and some may be flush mounted. (Typical Installation for uneven surfaces)



Typical Installation Example -



Culver's of Naperville 1515 N. Naper Blvd. Naperville, IL

7030308_Culvers_Naperville IL.cdr

Sign Type:	New Site
Job Number #:	7030308
Drawing Name:	

Metro L 1.12				
DATE/REVISION	ONS 09/1	2/18 RM		
10/15/18 RM	02/25/19 JD			
12/04/18 RM	03/12/19 JD			
01/11/19 JD				
01/15/19 JD				
01/24/19 JD				

F.C.O. LETTERS

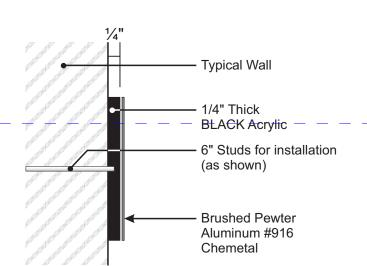


934 N. Church Rd., Elmhurst, AZ 60126





© COPYRIGHT 2011, BY SOUTH WATER SIGNS, LLC. ALL DESIGNS AT THE SOLE PROPERTY OF SOUTH WATER, LLC. AND MAY NOT BE REPRODUCED IN PART OR WHOLE WITHOUT WRITTEN PERMISSION FROM SOUTH WATER SIGNS, LLC.



"Culver's" Section View - A

Scale 6" = 1'-0"

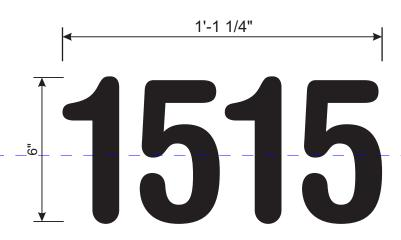


FCO-N. Naper Blvd & Naperville Rd Black Acrylic FCO's - Building Frontage

Scale 3" = 1'-0 Qty Required: (1) Set of FCO's

Specifications:

- · Materials: 1/4" Black Acrylic
- Installation: N. Naper Blvd & Naperville Rd numbers to be pin-mounted



V-4 Black N. Naper Blvd & Naperville Rd Vinyls - Service Door

Scale 3" = 1'-0 Qty Required: (1) Vinyls

Specifications:

- Materials: 3M Black vinyl
- Installation: Vinyl applied on first surface of service door at rear of building



Culver's of Naperville 1515 N. Naper Blvd. Naperville, IL

New Site

Job Number #				7030300
Drawing Name	e:			
7	7030308_	Culv	ers_Naperv	/ille IL.cd
I	Metro	L	1.13	
DATE/REVISION	SNC	09/1	2/18 RM	
10/15/18 RM	02/25/1	9 JD		
12/04/18 RM	03/12/1	9 JD		
01/11/19 .ID				

Sign Type:

ADDRESS SIGNAGE

01/15/19 JD 01/24/19 JD



934 N. Church Rd., Elmhurst, AZ 60126



