

FF

South Elevation

North Residential Building

FitzGerald

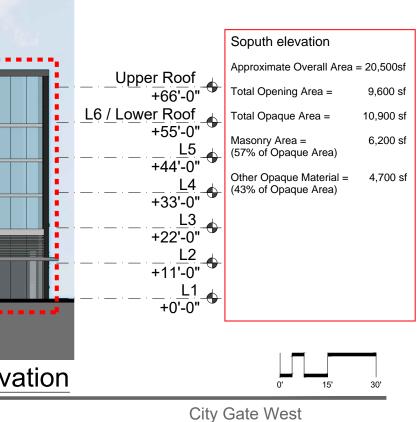
Upper Roof +66'-0"
6 / Lower Roof +55'-0"
+55'-0"
$\frac{L5}{+44'-0"}$
+44'-0"
$ \frac{L4}{+33'-0''}$
$\frac{L3}{+22'-0"}$
+22'-0"
$\frac{L2}{+11'-0''}$
+11'-0" 🍟
+0'-0"

East elevation

Total Opening Area =	7,100 sf
Total Opaque Area =	8,100 sf
Masonry Area = (57% of Opaque Area)	4,600 sf
Other Opaque Material = (43% of Opaque Area)	3,500 sf

Note:

Rooftop Mechanical equipment will be screened as required by code.



Naperville, IL June 18, 2020



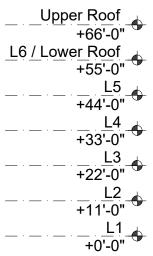
West Elevation



North Elevation

North Residential Building

FitzGerald



West elevation

Approximate Overall Area =	16,600sf
Total Opening Area =	7,800 sf

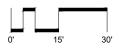
000 -

Total Opaque Area =	8,800 st
Masonry Area = (57% of Opaque Area)	5,000 sf
Other Opaque Material = (43% of Opaque Area)	3,800 sf

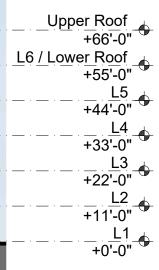
Note:

Rooftop Mechanical equipment will be screened as required by code.

North elevation
Approximate Overall Area = 21,000sf
Total Opening Area = 9,900 sf
Total Opaque Area = 11,100 sf
Masonry Area = 6,300 sf (57% of Opaque Area)
Other Opaque Material = 4,800 sf (43% of Opaque Area)



City Gate West Naperville, IL June 18, 2020





East Elevation



South Elevat

South Residential Building

FitzGerald

 Upper Roof +66'-0"
 <u>L6 / Lower Roof</u> +55'-0"
 <u> </u>
 <u> </u>
 <u> </u>
 <u> </u>
+0'-0"

Approximate Overall Area = 14,600 sf

Total Opening Area =	6,900 sf
Total Opaque Area =	7,700 sf
Masonry Area = (57% of Opaque Area)	4,400 sf
Other Opaque Material = (43% of Opaque Area)	3,300 sf

Note:

Rooftop Mechanical equipment will be screened as required by code.

	Upper Roof 🔥	South elevation	
· ·	+66'-0"	Approximate Overall Area =	18,000sf
	L6 / Lower Roof	Total Opening Area =	8,400 sf
	+55'-0" L5	Total Opaque Area =	9,600 sf
· ·	+44'-0"	Masonry Area =	5,400 sf
· ·	<u> </u>	(57% of Opaque Area)	
	+33-0" L3	Other Opaque Material = (43% of Opaque Area)	4,200 sf
· ·	+22'-0"		
· ·	<u> </u>		
	+11-0 L1 _		
<u> </u>	+0'-0"		
tion		0' 15'	 30'
			_

City Gate West

Naperville, IL June 18, 2020



West Elevation



North Elevation

South Residential Building

FitzGerald

West elevation

Approximate Overall Area = 22,000sf

Total Opening Area =	10,300 sf
Total Opaque Area =	11,700 sf
Masonry Area = (57% of Opaque Area)	6,700 sf
Other Opaque Material = (43% of Opaque Area)	5,000 sf

Note:

Rooftop Mechanical equipment will be screened as required by code.

	Upper Roof 💧	North elevation
· · · ·	+66'-0"	Approximate Overall Area = 19,800 sf
	L6 / Lower Roof	Total Opening Area = 9,300 sf
	+55'-0" L5	Total Opaque Area = 10,500 sf
	+44'-0"	Masonry Area = 6,000 sf (57% of Opaque Area)
	<u> </u>	Other Opaque Material = 4,500 sf (43% of Opaque Area)
	+22'-0"	
	<u></u> <u>L2</u> +11'-0"	
	+0'-0"	
ion		0' 15' 30'
	Oit . (

City Gate West

Naperville, IL June 18, 2020