

Proposed North Elevation

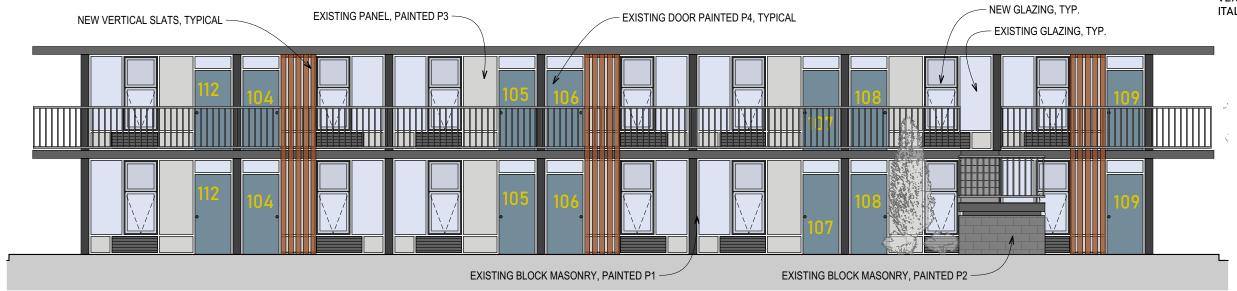
SCALE: 1/8" = 1'-0"



Proposed West Elevation

SCALE: 1/8" = 1'-0"

P1: BM 1610 FRENCH BERET OR SIMILAR
P2: BM HC-166 KENDALL CHARCOAL OR SIMILAR
P3: BM 1537 RIVER GORGE GRAYOR SIMILAR
P4: BM 2122-20 STEEP CLIFF GRAYOR SIMILAR
VERTICAL SLATS: TRESPA PANELS, COLOR NW08
ITALIAN WALNUT OR SIMILAR



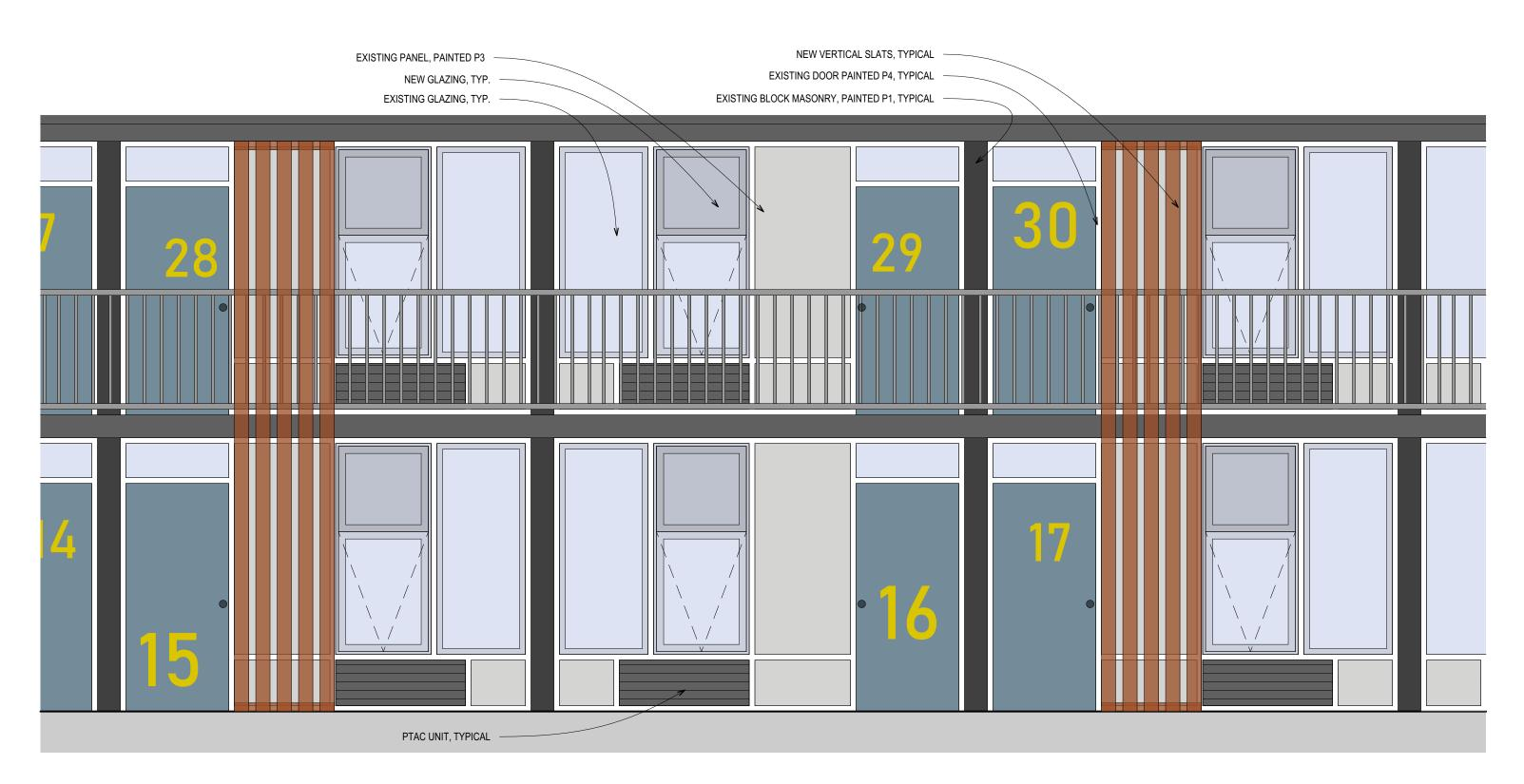
Proposed South Elevation

SCALE: 1/8" = 1'-0"



Proposed East Elevation

SCALE: 1/8" = 1'-0"



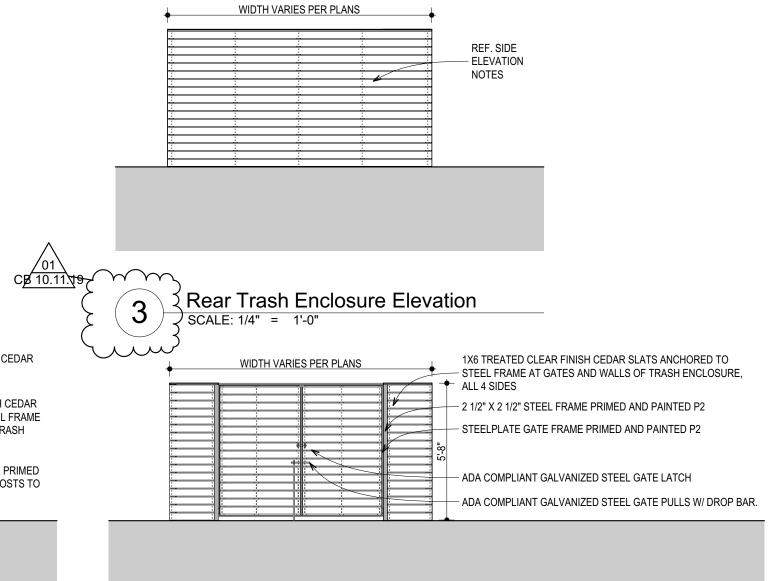
(1)

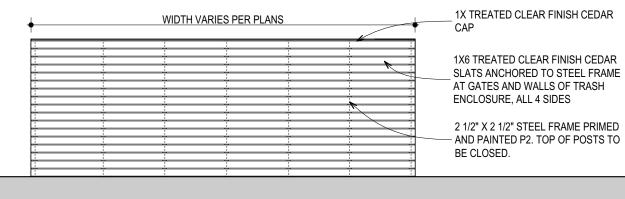
WEST ELEVATION DETAIL

SCALE: 3/8" = 1'-0"

PAINT COLOR KEY

P1: BM 1610 FRENCH BERET OR SIMILAR
P2: BM HC-166 KENDALL CHARCOAL OR SIMILAR
P3: BM 1537 RIVER GORGE GRAY OR SIMILAR
P4: BM 2122-20 STEEP CLIFF GRAY OR SIMILAR
VERTICAL SLATS: TRESPA PANELS, COLOR NW08
ITALIAN WALNUT OR SIMILAR





\$\frac{\sqrt{10.11.\sqrt{9}}}{4} \frac{\sqrt{\sqrt{Si}}}{\sqrt{sc}}

Sides 1 & 2 Trash Enclosure Elevation

SCALE: 1/4" = 1'-0"

(1)

Front Trash Enclosure Elevation

SCALE: 1/4" = 1'-0"

LANDON BONE BAKER ARCHITECTS
1625 w carroll avenue chicago, il 60612
p 312.988.9100 f 312.829.3302
www.landonbonebaker.com

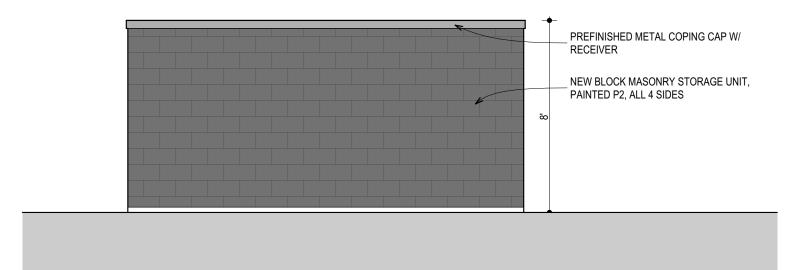
Trash Enclosure Elevations

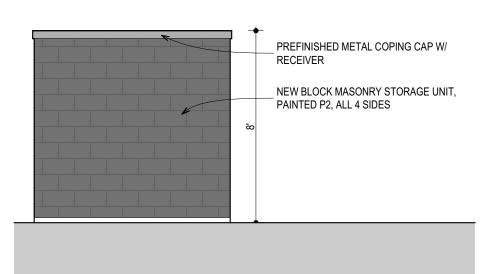


Naperville Micro Housing MZ Capital Partners 10/10/2019

PAINT COLOR KEY

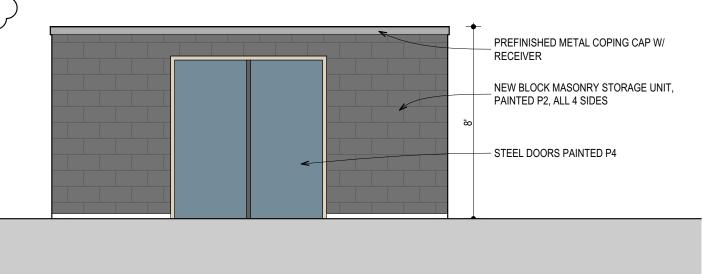
P1: BM 1610 FRENCH BERET OR SIMILAR P2: BM HC-166 KENDALL CHARCOAL OR SIMILAR P3: BM 1537 RIVER GORGE GRAY OR SIMILAR P4: BM 2122-20 STEEP CLIFF GRAY OR SIMILAR VERTICAL SLATS: TRESPA PANELS, COLOR NW08 ITALIAN WALNUT OR SIMILAR





01 CF 10.11.19 Rear Storage Unit Elevation

SCALE: 1/4" = 1'-0"



Front Storage Unit Elevation
SCALE: 1/4" = 1'-0"

Side 1 & Side 2 Storage Unit Elevation SCALE: 1/4" = 1'-0"

LANDON BONE BAKER ARCHITECTS 1625 w carroll avenue chicago, il 60612 p 312.988.9100 f 312.829.3302 www.landonbonebaker.com

CF 10.11.19

