



REAR LEFT



**REAR RIGHT** 



WINDOW & DOOR NATURAL ALUM. FRAMES

> "ASPEN NICKEL CREEK" TUSCAN LEDGE, ENVIRONMENTAL STONEWORKS



RNEST MARTIN

Street 61008

idere Illinois OLLMANN E ARCHITEC1 200 South S Belvidere IIII 815-544-779

COLOR ELEVATIONS NOTE: THOUGH THESE IMAGES HAVE PHOTO REALISTIC QUALITIES, THE ACTUAL BUILDING MATERIALS MAY VARY IN APPEARANCE.

2018-078

A3

Date:

**RIGHT PERSPECTIVE** 



#### MATERIAL REPRESENTATION

# UNA-CLAD COPING

METAL CANOPY NATURAL ALUM. @ ENTRY & DRIVE-THRU EIFS

HARDIEPLANK

GOOSENECKS & SCONCES

MFGR'D STONE w/ STONE SILL TRIM

FRONT LEFT

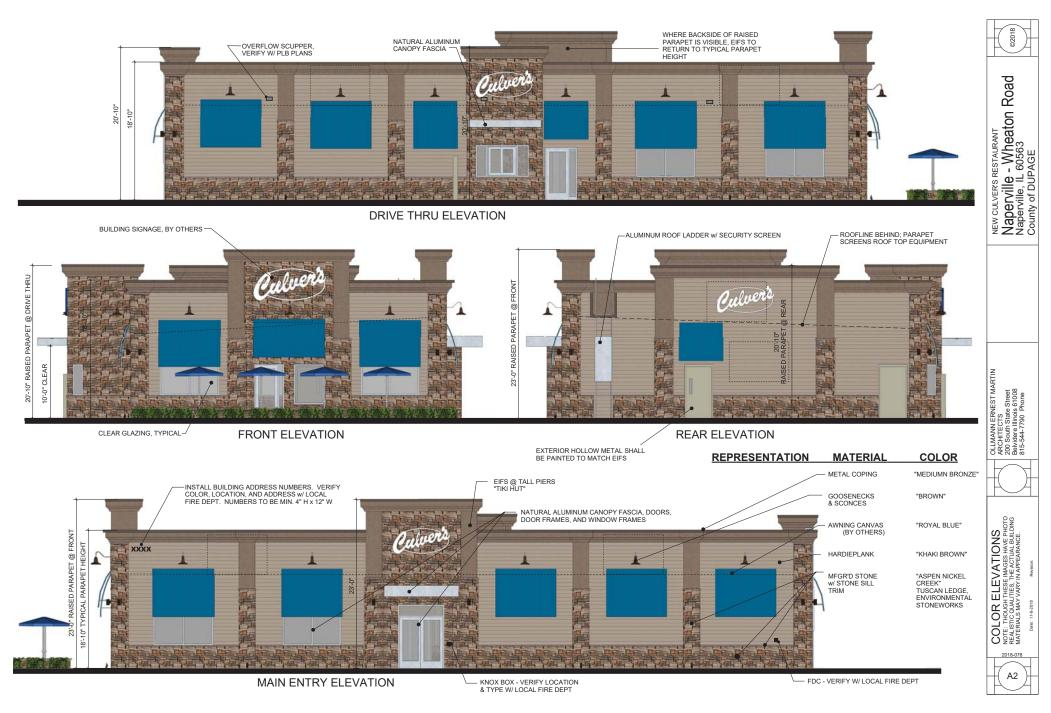
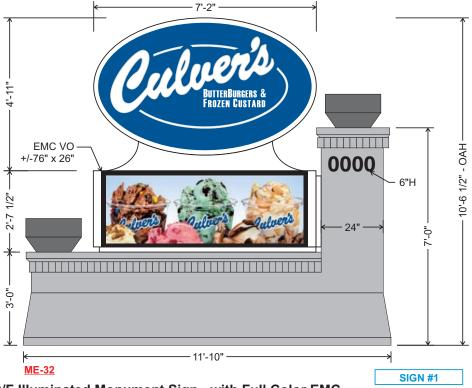


EXHIBIT G



# D/F Illuminated Monument Sign - with Full Color EMC

# Scale 1/2" = 1'-0"

#### Specifications:

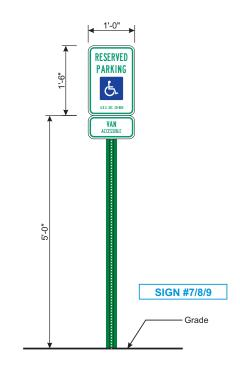
- Sign Cabinet: Aluminum
- Face Panels: .220 White Thermoformed SG Polycarbonate with Translucent film first surface pan formed & embossed.
- Access: Remove sign face to service inside of sign
- Wind Load: Maximum wind load 30 psf
- EMC Copy Color: Full Color 16mm
- EMC Electrical Spec: 120 VAC
- EMC Frame Rate: 65 frames per second

## Color Specifications:

- Sign Exterior: Matthews N202 White or Equivalent
- Sign Graphics: Color Blue / PMS 294c / 3M Vq109041

### Base & Foundation:

- Brick & stone foundation exact specifications TBD
- Cast limestone caps
- Planters exact specifications TBD
- Address copy 1/2"Th painted FCO aluminum numerals stud mounted flush



#### **REG-HC-1** Regulatory Sign -

Scale 3/4" = 1'-0" Qty Required: (2) Signs

#### Specifications:

- Sign Face: Corrosion-resistant Aluminum
- Sign Pole: Steel Channel
- Decoration: Sign Face Reflective enamel finish for day/night visibility Pre-drilled sign face. Complies with federal guidelines Pole - Baked enamel green
- Area: 1.5 Sq Ft
- Area: 1.5 Sq Ft
  Weight (Est.): 25 lbs. (crated) 15 lbs. (uncrated)
- Wind Load: Maximum wind load 35 psf

Design to match City of Chandler required specifications



#### Culver's of Naperville N. Naper Blvd & Naperville Rd Naperville, IL

Sign Type:	New Site
Job Number #:	7030306
Drawing Name:	
70303	06_Culvers_Naperville IL.cdr
Metr	oL 1.4.1
DATE/REVISIONS	09/12/18 RM

# MAIN GROUND SIGNAGE





© COPYRIGHT 2011, BY SOUTH WATER SIGNS, LLC. ALL DESIGNS AT THE SOLE PROPERTY OF SOUTH WATER, LLC. AND MAY NOT BE REPRODUCED IN PART OR WHOLE WITHOUT WRITTEN PERMISSION FROM SOUTH WATER SIGNS, LLC.